


articipant's Map

Visual Schedule Instructions

- 1. Choose _____ animal photo cards from the Animals section.
- 2. Choose _____ photo cards from the **Other Choices** section.
- 3. In the **Schedule** section, post all of the photo cards in the sequence of your choice. (*Prepare all cards with a removable adhesive, such as velcro.*)

Locating and Attending Procedures

- 1. On the **Participant's Map** at the front of this book, post one photo card in the square under Time For, and the next photo card in the square under Next .
- 2. On the map, find the same number as the photo card.
- 3. Walk to that area in the zoo. (A responsible adult may use a timer for minimum or maximum attending goals.)
- 4. When you are finished, post the photo card in the **All Done** section at the back of this book.
- 5. Check the **Schedule** .
- 6. Repeat steps 1 to 4 until you have posted all photo cards in the **All Done** section.



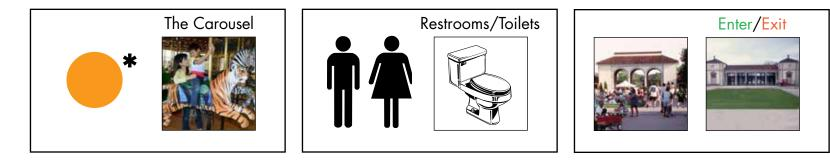
*Seasonal













*Seasonal

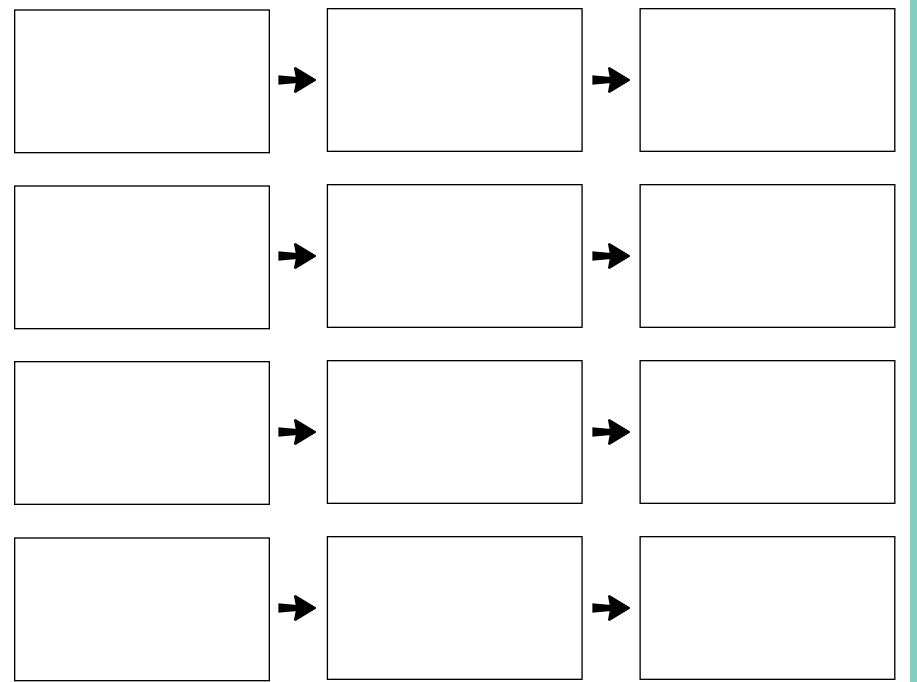









Other Choices



Schedule



All Done